770G Off-Highway Truck





5		
Engine Model	Cat® C15 A	CERT™
Gross Power – SAE J1995	384 kW	515 hp
Net Power – SAE J1349	356 kW	477 hp
Weights – Approximate		
Target Gross Machine Operating Weight	71 214 kg	157,000 lb

Operating Specifications

.1 tons
.3 tons
.5 tons

• Target payload and capacity based on Dual Slope body with no liner. Attachment selection will affect payload and maximum gross machine operating weight.

* Refer to Caterpillar 10/10/20 Payload Policy for maximum gross machine weight limitations.

Features

G Series Customer Requirements

- performance that promotes low owning and operating costs
- provide an operating environment that enhances productivity

G Series Quality

G Series is backed by comprehensive validation and over 25,000 hours working for customers prior to production.

G Series Performance

The 770 has new transmission controls that deliver quick haul cycles with automotive-quality shifting and comfort.

G Series Economics

G Series introduces new fuel saving strategies and component life goals to help manage life cycle costs.

G Series Safety

G Series is setting new standards of safety in this size class of truck with improved designs that impact braking, traction control, and egress.



Contents

Power Train	4
Emission Controls	6
Fuel Saving Strategies	
Performance	8
Brake Performance	1(
Traction Control System	1′
Truck Bodies	12
Manufacturing and Design	14
Operator Experience	16
VIMS [™]	18
Monitoring Your Payload and Tires	18
Pass Match	19
Simple Service	20
Customer Support	2
Safety and Sustainability	22
Specifications	24
Standard Equipment	33
Optional Equipment	34
Notes	3!




In 1963 Caterpillar introduced the 769, a revolutionary off-road truck that was purpose-built for the rigors of mining and heavy construction. Fifty years later, our trucks have never been better. We've taken the best of our rugged, dependable heritage and combined it with technologies that help our environment, make your operators more productive, and dramatically improve the economics of your haul fleet.

The 770G has an updated Traction Control System (TCS) to keep you moving even when the ground conditions aren't perfect. You'll see improvements in fuel use through new and flexible fuel savings and we're making the operating experience best in class with automotive quality shifting, noise reduction, and cab updates.

Our heritage and new use of technology are combined in this truck for one purpose – the continued success of your business.

Power Train Hauling quickly, efficiently, reliably



Transmission

To preserve the performance and payload of the 770G, we've integrated the torque converter into the same housing as the transmission. Like our other G Series trucks, this transmission is managed by APECS, a strategy that provides an exceptionally smooth ride and allows power to carry through the shift points for excellent performance and speed on grades. In addition to delivering a quick and responsive truck, APECS is managing clutch pressures for long-life reliability.

With its Cat power train components running in 7th gear, the 770G has a top speed of 79.2 km/h (49.2 mph).

Engine

Our new G Series truck is equipped with a Cat C15 ACERT diesel engine. We recently celebrated 85 years in the engine business and the work we've put into these U.S. EPA Tier 4/ EU Stage V engines is the culmination of that experience.


This C15 engine has been updated to meet global emission standards. Caterpillar equips every Tier 4/Stage V engine with industry leading electronic controls, fuel delivery, air processing, and aftertreatment. The results are an engine that conserves fuel, manages emissions, and facilitates greater diagnostics.

For this G Series truck, engine software modifications are allowing the truck to get more work done at lower speeds and at greater fuel economy. We've balanced this change with the addition of 7% more torque for putting a greater percentage of the power to the ground. With our new transmission controls working in tandem with the engine, this truck is delivering a significantly greater performance on grade and doing it more economically.

One additional and significant change for G Series is the 770G's ability to work at full power in higher altitudes. This truck has a 23% increase in altitude capability, allowing it to climb to just short of 3000 meters or close to 10,000 feet without affecting performance.

Here are a few additional key features of the C15:

- The convenience of automatic voltage charging.
- Key on fuel priming reducing service costs.
- Cold start up elevated idle for peak performance at shift start.
- Programmable engine idle shutdown saving fuel and reducing emissions.
- Delayed engine shutdown allows all systems to cool and initiate purging prior to engine shut off.
- The convenience of new service access points to the top of the engine.
- Available with an optional engine brake for long downhill grades.
- Fuel efficient power under all load conditions with Cat MEUI[™]-C fuel injectors.



What to Expect from APECS

We attribute many of the performance improvements on this truck to our integrated power train, and in particular, our APECS transmission control strategy.

- Faster cycle times on grade we've added part throttle shifting to maintain power through the shift. This prevents loss of momentum as the truck shifts under load.
- Fuel savings part throttle shifting has the benefit of saving fuel it no longer needs to apply fuel towards overcoming lost momentum between shifts.
- Automotive ride quality with torque shift management and part throttle shifting, operators will hardly notice the shift as it's noticeably smoother, reducing the fatigue factor of a long day behind the wheel.
- Long-term durability torque shift management controls the hydraulic pressures inside the transmission, eliminating pressure spikes and reducing wear to the clutches.

Emission Controls Reduced emissions using simple to use, reliable solutions


Our goal in designing our Tier 4/Stage V solution is to first provide our customers with a compliant product and secondly make it simple to operate, maintain, and manage. With dozens of Cat products using similar systems, we've designed parts commonality and ease of use into our solution.

For the 770G specifically, you will add Diesel Exhaust Fluid (DEF) to a small tank next to the fuel tank. This tank holds 27 liters fluid (approximately 6 gallons), 21 liters usable fluid of DEF, and is filled at the same intervals as the fuel tank. The rest of the process is automatic and hands-free to your operator.

The systems and components of our solution use Selective Catalytic Reduction to control emissions and they are purpose-built for the applications you'll use them in. For cold environments, the system is heated. For hot environments, the system is cooled.


NO_x reduction in the engine is achieved by reintroducing a very small percentage of cooled exhaust gas back through the combustion chamber. With mandated low sulfur diesel fuel in today's diesel engines, the exhaust is less corrosive and poses fewer risks to engine life. Our reintroduction of an exhaust mixture lowers combustion temperatures controlling NO_x production.

Our solution has three stages: Exhaust gases leaving the engine are first routed through a Diesel Particulate Filter (DPF) to reduce particulate matter. The system will then control any remaining NO_x by injecting DEF into the exhaust stream. This mixture will undergo selective catalytic reduction and ammonia reduction – eventually breaking down the NO_x into inert nitrogen gas and water.





Fuel Saving Strategies Adjustable to meet your specific needs



Standard Economy Mode

G Series can adjust engine power based on your individual needs. Fuel savings are achieved by reducing power between 0.15 to 15 percent during all phases of operation.

Adaptive Economy Mode

New for G Series, this feature requires a customer-set baseline for production. Then, as the truck goes through the haul cycle and can hold a steady state, it constantly evaluates opportunities to reduce power and save fuel against your baseline. It's fully automatic with no special operation required.

Auto Neutral Idle

As the 770G idles in a forward gear, such as waiting for the loader or crusher, the transmission will automatically slip into a neutral state that is more fuel efficient. As soon as the operator releases the brake or applies throttle, the truck shifts instantly back into the forward gear.

Engine Idle Shutdown

When your G Series truck is in park and idles for more than a preset time, the truck will initiate engine shutdown to conserve fuel. This feature can be time adjusted or turned on or off according to your specific needs.

Performance Getting work done safely





In addition to the shift quality, fuel efficiency, and performance benefits of APECS, there are several key safety functions being performed by this technology:

- Reverse shifts are speed controlled to reduce risk to the operator and the truck's power train components. The shift from forward to reverse will only be executed at truck speeds below 4.8 km/h or 3 mph. Once the truck is in reverse, the truck can go 16.7 km/h (10.4 mph). If this is too fast for your jobsite conditions, you can limit the speed setting for reverse.
- To further protect the transmission, the truck will automatically regulate engine speed during directional shifts.
- Coasting at high speeds will limit lubrication of the transmission. To avoid this, APECS will only shift to neutral at or below speeds of 8 km/h or 5 mph.
- Second gear start is a new feature for G Series trucks. It allows the truck to bypass first gear and take off in second gear. This option works well on mostly level and solid underfoot conditions. As the truck pulls away, it has plenty of torque in second gear and will use less fuel by avoiding the short-term, but high engine speed demands of first gear. As the truck traverses the haul road and first gear becomes necessary, the truck will automatically drop down into first gear without additional intervention.
- When in first gear, the 770G locks up the torque converter to produce maximum available rimpull.



Speed Limiting Advantages

Speed limiting is a simple way to reduce risk on your haul roads. With speed limiting, the truck maintains your speed limit while running in its most efficient gear and corresponding engine speed. When you compare this to locking out gears, it can reduce your fuel use, noise levels, and wear to power train components.

Brake Performance Confidence and control on grades



Outstanding brake performance is an important differentiator for Cat trucks. The design principle is one of long-life and excellent performance in quarry, mine, and earthmoving applications.

Hydraulically Actuated Brakes

Cat trucks are equipped with hydraulically actuated rear brakes and caliper-disc front brakes. Each truck offers primary service brakes, hydraulic retarding, and a parking brake.

Two hydraulic accumulators provide the pressure required for the service brakes. The second accumulator acts as a back up. On the rear axle, the oil-cooled, multiple disc brakes have large discs that provide fade resistant performance. The parking brake is applied on the rear brakes and can hold the machine, with rated load, on a 15 percent slope. In turn, the service brakes are designed to hold the truck on slopes of 20%.

Automatic Retarding Control (ARC)

Automatic Retarding Control is standard on the 770G. ARC electronically controls braking on grade to maintain the engine speed at approximately 2,200 rpm (adjustable from 1,950 to 2,200 rpm in increments of 10). ARC is deactivated when not in a retarding situation. This feature does the work of controlling truck speed on long downhill hauls without constant input from the operator; it's smooth for greater control and provides faster cycle times over manual retarding. ARC will automatically engage to prevent engine overspeeding at any time during truck operation.

Cat Engine Brake

Caterpillar offers an optional engine brake. The Cat Engine compression brake works in conjunction with the ARC braking system to release pressure in selected cylinders to "brake" the machine during the compression stroke of the engine. By working in combination with ARC, the system reduces wear on brake components and allows the machine to travel up to 35% faster on downhill grades. This Caterpillar manufactured component is built for long, carefree service. It requires no tune-ups and no maintenance except periodic valve lash checks which are done as part of the routine engine maintenance. An on/off switch is located in the dash to disable the Cat compression brake.

New Traction Control System

We've made significant updates to the performance capabilities of our Traction Control System.

Our new system has:

- Faster response time to wheel slip by using the hydraulic service brakes, reducing spin and tire wear.
- Activation at slower speeds returning tractive effort sooner.
- A steering sensor that helps the truck differentiate between wheel slip and fast turns for accurate engagement.
- Constant modulation between both rear wheel groups using the hydraulic service brakes helps manage traction to the current ground conditions.

Note: TCS is optional on this machine.

Traction Control System Saving tire life, component wear, and cycle times



Truck Bodies Bodies for your applications and material types CAT

The goal of our body designs is to provide rated payloads on each haul. Since no two jobsites are alike, we offer two body designs, optional sideboards for lightweight materials, and two liner options for the Flat Floor body to protect your investment and achieve the best possible wear life.

Flat Floor and Dual Slope Bodies

Both of our body designs, with the exception of the Quarry body, are manufactured with base steel thicknesses of 16 mm (0.62 in) on the floor. This robust design can be augmented with an additional 16 mm (0.62 in) steel lining or a rubber liner option depending on your material type and jobsite conditions.

When choosing a body type, consider the following:

- Flat Floor bodies are ideal for delivering product to a crusher as the material unloads in a controlled manner.
- Dual Slope bodies are designed to center the load for stability and retention on grades.

Steel Liner

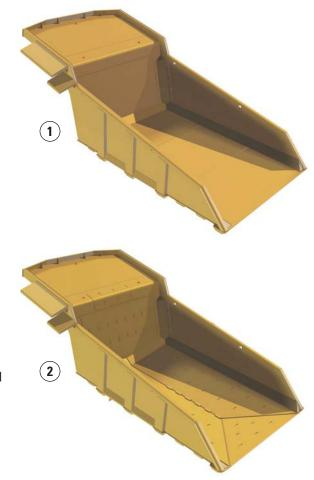
Caterpillar offers a single, 16 mm (0.62 in) steel liner that can be added to the Flat Floor and Dual Slope bodies to protect against high impact and highly abrasive materials.

Quarry Body

Caterpillar offers a purpose-built Quarry body for soft limestone applications. This body has a 25 mm (0.98 in), 400 BNH steel floor and does not require additional liners if kept in limestone.

Rubber Liner

Customers who are loading extremely hard material that has high impact characteristics should consider a factory-installed rubber liner system. Rubber has three times the impact resistance of steel and it will absorb some of the noise associated with loading high impact material. Rubber liners should not be considered for applications that include clay, cohesive material or hot material. Rubber liners should never be used with body heat.



¹⁾ Flat Floor 2) Dual Slope with Liner

10/10/20 Payload Management Policy for Optimal Machine Life

The ideal hauling strategy that maximizes machine and machine component life is to


keep the mean of all payloads at or below the machine's rated target payload. **Durability** SAFETY Productivity lumber of Loads 90% 10% of Loads of Loads Pavload 32.5 34.3 41.5 43.3 Tonnes 28.9 30.7 36.1 37.9 39.7 % of Target 80% 85% 90% 95% 100% 105% 110% 115% 120% Payload 90% of loads should fall into this range No more than 10% of payloads may exceed 110% of the target payload

No single payload shall ever exceed the Maximum Allowable Payload, typically 120% of Target Payload

Consistently overloading any truck will affect component life, reduce tire life, increase haul road maintenance, and most importantly negatively impact your cost of doing business. Caterpillar's 10/10/20 payload guidelines are in place to help you maximize the availability of your trucks and manage your hauling costs.

For optimum availability and component life, Caterpillar recommends that no more than 10% of payloads exceed 110% of target payload. Payloads in excess of 120% of target payload will exceed the truck's design parameters. Please consult with your dealer for more information on how this policy works.

Manufacturing and Design Quality and value start here



Cat trucks are manufactured in Decatur, Illinois, where our facility has seen significant updates and is a flag ship for manufacturing at Caterpillar. Because reliability starts with clean parts, our assembly areas are in a dedicated building separate from fabricating. The assembly area is well-lit, clean, and contamination controlled. Our expert welders work on rotating platforms that provide ergonomic and thorough weld capability on our frames. All of our trucks are checked during design for ease of assembly, manufacture, and serviceability. We follow up with process and quality checks at each assembly station using the Andon system. Additional quality inspections are made at the end of the assembly line and at the dealership before it is delivered to you.


Structures

Our frames have 50 years of hard-core experience behind their design, but with new tools available, we are able to improve and validate our frames using the latest technology. One thing that hasn't changed is the frame's ability to handle the high stresses of being loaded and hauling at high speeds. We continue to strategically combine castings and box section construction to manage application forces.

- We use the strength of castings in the frame to help isolate and dissipate the highest loads. Our castings are one reason why our frames live second and third lives. Technology helps us analyze the quality of our castings, their fill rate when poured, and subsequent cooling characteristics.
- The 770G frame is purpose-built for its weight class. This design philosophy provides the best possible load capacity, tire life, and handling.
- We've reverted back to an inboard hoist cylinder design that was extremely successful on the 769D, allowing us to package Tier 4/ Stage V equipment in a way that keeps loads balanced along the frame and maintains truck handling.
- Our use of mild steel for the frame keeps field repairs simple.
- Our frame is designed to provide an excellent angle of approach with its front bumper placement. The truck is easy to climb onto and off of, and steps are strategically placed to make this as effortless as possible.

Key Systems and Components

- Steering Apart from its excellent turning performance and reliability, our steering linkage is designed to provide important handling feedback to the operator and maintain tire alignment.
- Front suspension is provided by nitrogen over oil king pin struts. These struts play a key role in accurately determining payload for our Truck Production Management System feature, maintaining proper strut pressures for the front tires and robust cylinders on the rear axle. In addition to dampening haul road bumps, our suspension components are minimizing loads to the frame and keeping the load in the truck body. We also use strut pressures to gauge when the truck is at target payload – data that is fed into our payload management system. Both suspension systems are durable, legacy designs, but for G Series, we've inverted the rear cylinders to minimize debris at the rod end. These cylinders allow the rear axle to oscillate, maintaining wheel contact with the ground over rough terrain.





Operator Experience

Industry leading comfort, confidence, and control

A truck is only as productive as its operator. To that end, we have updated the 770G with some key features to help old and new operators be comfortable and confident while operating the truck.

Comfort

- Convenient automatic temperature control and powered left side window.
- Low-effort access getting in and out of the cab with ample stand up room.
- Cat Comfort Series III seat with air suspension and excellent adjustability.
- Noise reduction technology with interior sound levels of 79 dB(A) [74 dB(A) with additional EU sound suppression applied].

Confidence

- Standard ROPS and FOPS protection built into the design of the cab and meets ISO 3471:2008 and ISO 3449:2005 Level II.
- Optional camera and cab display providing visibility behind the machine.
- Integrated trainer seat for task training new operators.
- Emergency egress route through the right side window.
- Fluid level monitoring warning inside the cab.
- Advisor display delivers important machine information to the operator.
- Excellent mirror and headlight coverage to both sides of the machine.
- Easy to read and understand instrument cluster.
- Four-point operator seat belt harness for security.

Control


- Outstanding braking performance with the options of Automatic Retarder Control, engine compression braking, and standard primary and secondary service brakes.
- Improved slope holding capability on grades up to 15%.
- Updated and highly effective Traction Control System.

Instrument Cluster

The instrument cluster is used by the operator for quick and simple machine information at a glance. This display also warns the operator with solid lights (Category 1 Warnings) or flashing lights (Category 2 or 3 Warnings) as well as an audible alarm when an event is occurring.









Advisor Display

Advisor display provides a larger display area and a more user-friendly operator interface. The viewable screen area of the Advisor display is $86.4 \text{ mm} \times 115.2 \text{ mm} (3.4 \text{ in} \times 4.5 \text{ in}).$

VIMS Information for key decisions



We've made our Vital Information Management System (VIMS) standard because it's important. With VIMS on board you can access production data, machine health, and truck operation statistics. With this data you can make informed decisions on operator training, haul road efficiency, and scheduled service intervals. In addition, VIMS reports on event logging, idle time, and fuel use. VIMS information is available through the Advisor display inside the cab. Portals to connect and download the data are on the front bumper and inside the cab.

Monitoring Your Payload and Tires Tracking your production and tire health

The Truck Production Management System communicates to the loader operator using red and green lights to indicate when target payloads are on board. In addition, the system will store up to 2,400 payload and cycle time data points that are reported through VIMS.

TKPH/TMPH calculates tire condition. It will warn the operator when the design limits are being approached and it can be programmed to derate the truck to preserve tire life.











Caterpillar can offer you loading tools that match your application and material types as well as your production requirements. Like the 770G, these machines are designed with important input from our customers and long hours of validation in the field. Whether your individual needs require a front shovel, an excavator or a wheel loader, Caterpillar has the model size, buckets, and ground engaging tools to help you load the 770G quickly and efficiently.

The 770G can be reasonably pass matched with these Cat loading tools. The number of passes will be determined by bucket size and material density.

- Wheel Loaders: The Cat 980, 986, and 988 are ideal Cat wheel loader options for the 770G with approximately 3-4 passes each.
- Hydraulic Shovels: The Cat 6015 at 3 passes.
- Hydraulic Excavators: The Cat 374 at 4-5 passes and the Cat 390 at 3-4 passes.

Simple Service

Saving you time and money



Your Cat G Series truck is designed to provide operators and technicians with easy access to common service points like engine lockout, machine system lockout, fluid level sight gauges, grease fittings, and access to the engine for regularly scheduled maintenance.

- Engine oil and filter change interval is 500 hours under normal operating conditions
- Hydraulic filters have a 1,000 hour life under normal operating conditions
- VIMS trend analysis can track machine health and operation
- A brake wear indicator is standard
- Automatic lubrication is available as optional equipment
- New bumper-mounted ground-level access to fuses and breakers, ET, and VIMS ports in right side service center
- The radiator and cooling cores are aluminum and modular offering easy cleaning or replacement
- Oil sampling ports are provided for quick and clean collection for analysis
- Fuel system features electric priming
- Fast fill fuel is optional









When you purchase a Cat machine, you have both Caterpillar and your Cat dealer standing with you. The resources available to you by working closely with your Cat dealer are extraordinary. With capabilities including complete service agreements, site support, production studies, and our global parts networks, we are committed to you, your business, and making sure your equipment is running at peak efficiency.

Whether you need a rental machine, operator training, assistance with financing or a machine rebuilt, our dealers have the experience, people, and application knowledge to help you succeed.

For more information about our services, our company, and our dealers, please reach out to your local Cat dealer or visit us at one of the following websites:

- www.finance.cat.com
- www.safety.cat.com
- www.mining.cat.com
- www.Caterpillar.com
- www.Cat.com

Safety and Sustainability Priorities that support our people and <u>communities</u>



Sustainability

We bring about progress for our communities by producing aggregate and minerals for new roads, bridges, and energy. Cat trucks are being designed to do this work with less of an impact on the environment by being quiet, using less fuel, emitting fewer emissions, and incorporating solid, long-life designs and components.

The 770G model contributes with:

- Seven fuel saving strategies that also contribute to fewer emissions.
- Components that can be remanufactured and replaced with Reman parts.
- Durability for second and third work lives.
- High concentrations of recyclable materials.



Safety

As we design a truck, we take the safety of the operator and personnel working on the ground very seriously.

- Ground level and platform accessible daily check points
- Excellent visibility
- Solid, stable walking/working platforms with good traction, material shedding, handrails
- Emergency egress from within the cab through a sliding right side window
- Ground level electrical service box for lockout/tag out, steering system lockout
- Secondary steering, engages automatically
- Two levels of braking (service, secondary) and a red foot pedal for secondary brakes
- ROPS/FOPS structures in cab
- Brake wear indicator on all oil-cooled brakes
- Four-point harness operator seat belt
- Trainer seat with lap belt
- Body up gear limiting
- Haul road speed limiting
- Automatic Retarder Control, smooth predictable performance
- New Traction Control System, returns the truck to solid footing sooner
- In cab fluid level monitoring for operator
- TKPH/TMPH Tire Monitoring System
- Truck Production Management System providing payload, fuel, segment and cycle time information
- Engine overspeed protection using ARC
- Three levels of warning for parameters outside of their working zones
- Ground level fuel shut off switch to stop the engine

At Caterpillar, we can further support you and your business with best practices and safety talking points with your employees.

770G Off-Highway Truck Specifications

Engine

Cat C15 AC	CERT
1,700 rpm	
384 kW	515 hp
356 kW	477 hp
356 kW	477 hp
365 kW	489 hp
379 kW	508 hp
2486 N·m	1,834 lbf-ft
6	
137 mm	5.4 in
171 mm	6.7 in
15.2 L	927.6 in ³
	1,700 rpm 384 kW 356 kW 356 kW 365 kW 379 kW 2486 N·m 6 137 mm 171 mm

• Power rating applies at 1,700 rpm when tested under the specified condition for the specified standard.

- Ratings based on SAE J1995 standard air conditions of 25° C (77° F) and 100 kPa (29.61 Hg) barometer. Power based on fuel having API gravity of 35 at 16° C (60° F) and an LHV of 42 780 kJ/kg (18,390 BTU/lb) when engine used at 30° C (86° F).
- No engine derating required up to 3000 m (9,843 ft) altitude.
- Meets U.S. EPA Tier 4 and EU Stage V emission standards.
- Meets Japan Small Volume Exemption.

Weights – Approximate

Target Gross Machine Weight	71 214 kg	157,000 lb
Chassis Weight	25 378 kg	55,948 lb
Body Weight	7850 kg	17,306 lb

• Chassis weight with 100% fuel, hoist, body mounting group, rims, and tires.

• Body weight is the standard Dual Slope body with no liner and will vary depending on configuration.

Operating Specifications

Target Payload (100%)	38.2 tonnes	42.1 tons
Maximum Working Payload (110%)	42 tonnes	46.3 tons
Maximum Allowable Payload (120%)	50.4 tonnes	50.5 tons
Body Capacity (SAE 2:1)	25.2 m ³	32.9 yd ³
Top Speed – Loaded	73.7 km/h	45.8 mph

• Refer to the Caterpillar 10/10/20 Payload Policy for maximum gross machine weight limitations.

• Capacity with Dual Slope body with no liner.

Transmission

Forward 1	11.9 km/h	7.4 mph
Forward 2	16.3 km/h	10.1 mph
Forward 3	22.2 km/h	13.8 mph
Forward 4	29.8 km/h	18.5 mph
Forward 5	40.4 km/h	25.1 mph
Forward 6	54.4 km/h	33.8 mph
Forward 7	73.7 km/h	45.8 mph
Reverse	14.2 km/h	8.8 mph

• Maximum travel speeds with standard 18.00R33 (E4) tires.

Final Drives

Differential Ratio	1.92:1
Planetary Ratio	4.80:1
Total Reduction Ratio	9.26:1

Brakes

Brake Surface – Front	1395 cm ²	216 in ²
Brake Surface – Rear	40 225 cm ²	6,235 in ²
Brake Standards	ISO 3450:20	11

• Target gross machine operating weight is 71 214 kg (157,000 lb).

Body Hoists

448 L/min	118 gal/min
18 950 kPa	2,750 psi
3450 kPa	500 psi
7.5 seconds	
10.0 seconds	
10.0 seconds	
	18 950 kPa 3450 kPa 7.5 seconds 10.0 seconds

770G Off-Highway Truck Specifications

Capacity – Dual Slope – 100% Fill Factor

Struck	17.6 m ³	23.01 yd ³
Heaped (SAE 2:1)*	25.2 m ³	32.9 yd ³

• Contact your local Cat dealer for body recommendation. * ISO 6483:1980.

Capacity – Flat Floor – 100% Fill Factor

Struck	17.6 m ³	23.01 yd ³
Heaped (SAE 2:1)*	25.2 m ³	32.9 yd ³

• Contact your local Cat dealer for body recommendation. * ISO 6483:1980.

Weight Distributions – Approximate

Front Axle – Empty	49%
Front Axle – Loaded	34%
Rear Axle – Empty	51%
Rear Axle – Loaded	66%

Suspension

Empty Loaded Cylinder Stroke Front	234 mm	9.2 in
Empty Loaded Cylinder Stroke Rear	149 mm	5.9 in
Rear Axle Oscillation	8.9°	

Service Refill Capacities

•		
Fuel Tank	530 L	140 gal
Cooling System	125 L	33 gal
Crankcase	64 L	17 gal
Differentials and Final Drives	180 L	47 gal
Steering Tank	55 L	14.5 gal
Steering System (includes tank)	87 L	23 gal
Brake/Hoist Hydraulic Tank	145 L	38 gal
Brake Hoist System	227 L	60 gal
Torque Converter/	64 L	17 gal
Transmission System		
DEF Tanks	21 L	6 gal

Steering

ISO 5010:	2007
40.5°	
17.6 m	57.7 ft
20.3 m	66.6 ft
	40.5° 17.6 m

• Target gross machine operating weight is 71 214 kg (157,000 lb).

Tires

Standard Tire

18.00R33 (E4)

- Productive capabilities of the 770G truck are such that, under certain job conditions, TKPH (TMPH) capabilities of standard or optional tires could be exceeded and, therefore, limit production.
- Caterpillar recommends the customer evaluates all job conditions and consults the tire manufacturer for proper tire selection.

ROPS

ROPS/FOPS Standards

- Rollover Protective Structure (ROPS) for cab offered by Caterpillar meets ISO 3471:2008 ROPS criteria.
- Falling Objects Protective Structure (FOPS) meets ISO 3449:2005 Level II FOPS criteria.

Sound

Sound Standards

- The operator Equivalent Sound Pressure Level (Leq) is 79 dB(A) and 74 dB(A) with EU sound suppression applied when ISO 6396:2008 is used to measure the value for an enclosed cab. The cab was properly installed and maintained. The test was conducted with the cab doors and the cab windows closed.
- The exterior sound pressure power level for the standard machine measured according to the test procedures specified in ISO 6395:2008 is 116 dB(A).
- Hearing protection may be needed when operating with an open operator station and cab (when not properly maintained or doors/ windows open) for extended periods or in a noisy environment.

Weight/Payload Calculation

	F	LAT FLOOR			
		362-8600	444-8460	444-8461 362-8620	362-8650
Machine Weights Bas	ed on Configuration	Without Liner	Liner	Rubber Liner with 155 mm (6 in) Sideboards	Quarry Body without Liner
Base: Floor/Sidewall/Frontwall	mm (in)	16/10/14 (0.62/0.39/0.55)	16/10/14 (0.62/0.39/0.47)	16/10/14 (0.62/0.39/0.47)	25/14/16 (0.98/0.55/0.62)
Liner: Floor/Sidewall/Frontwall	mm (in)		16/8/8 (0.62/0.31/0.31)	102/0/0 (4.0/0/0)	
Body Volume	m ³ (yd ³)	25.2 (33)	24.9 (32.6)	23.6 (30.9)	24.9 (32.6)
Target Gross Machine Weight	kg (lb)	71 214 (157,001)	71 214 (157,001)	71 214 (157,001)	71 214 (157,001
Empty Chassis Weight	kg (lb)	24 933 (54,968)	24 933 (54,968)	24 933 (54,968)	24 933 (54,968)
Body System Weight	kg (lb)	7850 (17,306)	10 790 (23,788)	10 095 (25,948)	10 095 (22,256)
Empty Machine Weight	kg (lb)	32 783 (72,274)	35 723 (78,756)	35 028 (80,916)	35 028 (77,224)
Fuel Tank Size	L (gal)	529 (140)	529 (140)	529 (140)	529 (140)
Fuel Tank – 100% Fill	kg (lb)	445 (981)	445 (981)	445 (981)	445 (981)
Empty Operating Weight	kg (lb)	33 228 (73,255)	36 168 (79,737)	35 473 (81,897)	35 473 (78,205)
Target Payload (100%)*	kg (lb)	37 986 (83,745)	35 046 (77,264)	35 741 (75,103)	35 741 (78,796)
Transf Dealers I Marketic I Dearster	tonnes (tons)	38.0 (41.9)	35.0 (38.6)	35.7 (37.6)	35.7 (39.4)
Target Payload Material Density	kg/m³ (lb/yd³)	1675 (2,820)	1564 (2,633)	1683 (2,701)	1595 (2,686)
Maximum Working Payload (110%)*	kg (lb)	41 785 (92,120)	38 551 (84,990)	39 315 (82,614)	39 315 (86,675)
	tonnes (tons)	41.8 (46.1)	38.6 (42.5)	39.3 (41.3)	39.3 (43.3)
Maximum (110%) Payload Material Density	kg/m³ (lb/yd³)	1842 (3,102)	1720 (2,897)	1851 (2,971)	1754 (2,954)
Maximum Allowable Payload (120%)*	kg (lb)	45 583 (100,494)	42 055 (92,716)	42 889 (90,124)	42 889 (94,555)
	tonnes (tons)	45.6 (50.2)	42.1 (46.4)	42.9 (45.1)	42.9 (47.3)
Maximum (120%) Payload Material Density	kg/m³ (lb/yd³)	2010 (3,384)	1877 (3,160)	2019 (3,241)	1914 (3,223)

Sideboards (Optional)

362-8620							
Heig	Jht	Volum	ne Add	We	ight		m (110%) Density**
155 mm	6 in	2.5 m ³	3.4 yd ³	366 kg	806 lb	1577 kg	2,646 lb

*Refer to Caterpillar 10/10/20 Payload Policy. **Based on Quarry Body at 90% Body Volume Fill. **Note:** Empty Chassis Weight is figured without fuel.

Payload Calculation: Definitions

Empty Machine Weight = Empty Chassis Weight + Body System Weight Target Payload = Target Gross Machine Weight less Empty Machine Weight Maximum Payload = Target Payload × 1.10 (110%)

Weight/Payload Calculation

	DUAL	SLOPE	
		362-8610	444-8462
Machine Weights Bas	ed on Configuration	Without Liner	Liner
Base: Floor/Sidewall/Frontwall	mm (in)	16/10/14 (0.62/0.39/0.55)	16/10/14 (0.62/0.39/0.55)
Liner: Floor/Sidewall/Frontwall	mm (in)		16/8/8 (0.62/0.31/0.31)
Body Volume	m ³ (yd ³)	25.2 (33)	24.8 (32.6)
Target Gross Machine Weight	kg (lb)	71 214 (157,001)	71 214 (157,001)
Empty Chassis Weight	kg (lb)	24 933 (54,968)	24 933 (54,968)
Body System Weight	kg (lb)	7665 (16,898)	10 560 (23,281)
Empty Machine Weight	kg (lb)	32 598 (71,867)	35 493 (78,249)
Fuel Tank Size	L (gal)	529 (140)	529 (140)
Fuel Tank – 100% Fill	kg (lb)	445 (981)	445 (981)
Empty Operating Weight	kg (lb)	33 043 (72,848)	35 938 (79,230)
Target Payload (100%)*	kg (lb)	38 171 (84,153)	35 276 (77,771)
	tonnes (tons)	38.2 (42.1)	35.3 (38.9)
Target Payload Material Density	kg/m³ (lb/yd³)	1683 (2,833)	1580 (2,651)
Maximum Working Payload (110%)*	kg (lb)	41 988 (92,568)	38 804 (85,548)
	tonnes (tons)	42.0 (46.3)	38.8 (42.8)
Maximum (110%) Payload Material Density	kg/m³ (lb/yd³)	1851 (3,117)	1739 (2,916)
Maximum Allowable Payload (120%)*	kg (lb)	45 805 (100,984)	42 331 (93,325)
	tonnes (tons)	45.8 (50.5)	42.3 (46.7)
Maximum (120%) Payload Material Density	kg/m³ (lb/yd³)	2020 (3,400)	1897 (3,181)

Sideboards (Optional)

362-8620							
Heig	ht	Volum	ne Add	We	ight		m (110%) Density**
155 mm	6 in	2.5 m ³	3.4 yd ³	366 kg	806 lb	1577 kg	2,646 lb

*Refer to Caterpillar 10/10/20 Payload Policy.

**Based on Quarry Body at 90% Body Volume Fill.

Note: Empty Chassis Weight is figured without fuel.

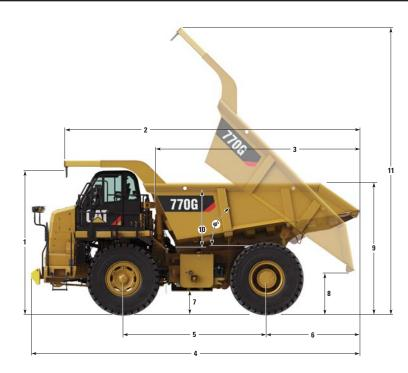
Payload Calculation: Definitions

Empty Machine Weight = Empty Chassis Weight + Body System Weight Target Payload = Target Gross Machine Weight less Empty Machine Weight Maximum Payload = Target Payload × 1.10 (110%)

770G Off-Highway Truck Specifications

Dimensions

All dimensions are approximate with Dual Slope body.





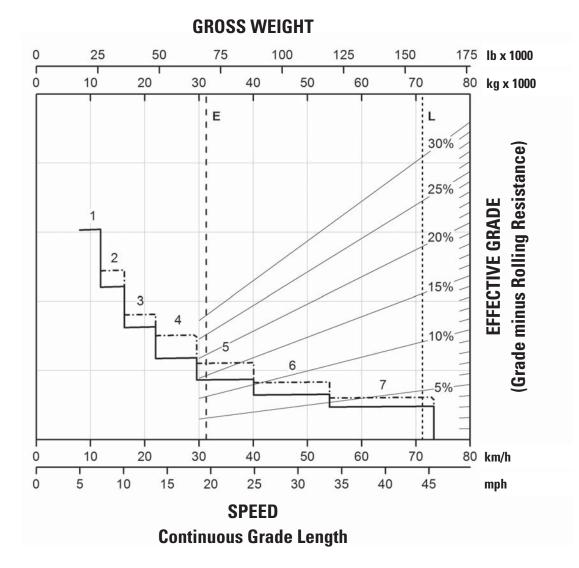


1	Height to Top of ROPS	3857 mm	12.7 ft
2	Overall Body Length	8199 mm	26.8 ft
3	Inside Body Length	5635 mm	18.5 ft
4	Overall Length	8796 mm	28.9 ft
5	Wheelbase	3960 mm	13.0 ft
6	Rear Axle to Tail	2586 mm	8.5 ft
7	Ground Clearance	518 mm	1.6 ft
8	Dump Clearance	506 mm	1.7 ft
9	Loading Height – Empty	3147 mm	10.3 ft
10	Inside Body Depth – Maximum	1404 mm	4.6 ft
11	Overall Height – Body Raised	8255 mm	27.1 ft
12	Operating Width	4780 mm	15.7 ft
13	Centerline Front Tire Width	3110 mm	10.2 ft
14	Engine Guard Clearance	335 mm	1.8 ft
15	Outside Body Width	3931 mm	12.9 ft
16	Inside Body Width	3627 mm	11.9 ft
17	Front Canopy Height	4114 mm	13.5 ft
18	Rear Axle Clearance	548 mm	1.8 ft
19	Centerline Rear Dual Tire Width	2536 mm	8.3 ft
20	Overall Tire Width	3693 mm	12.1 ft

Retarding Performance (Tier 4/Stage V)

To determine retarding performance: Add lengths of all downhill segments and, using this total, refer to proper retarding chart. Read from gross weight down to the percent effective grade. Effective grade equals actual % grade minus 1% for each 10 kg/t (20 lb/ton) of rolling resistance. From this weight-effective grade point, read horizontally to the curve with the highest obtainable gear, then down to maximum descent speed brakes can properly handle without exceeding cooling capacity. The following charts are based on these conditions: 32° C (90° F) ambient temperature, at sea level, with 18.00R33 (E4) tires.

NOTE: Select the proper gear to maintain engine rpm at the highest possible level, without overspeeding the engine. If cooling oil overheats, reduce ground speed to allow transmission to shift to the next lower speed range.



KEY

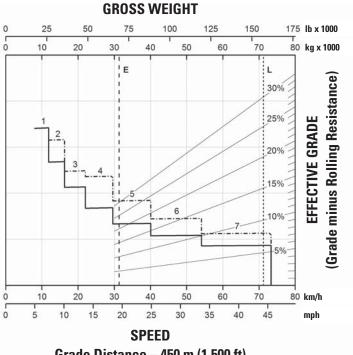
- 1 1st Gear
- 2 2nd Gear
- 3 3rd Gear
- 4 4th Gear
- 5 5th Gear
- 6 6th Gear
- 7 7th Gear

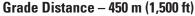
E – Empty 33 224 kg (73,247 lb)

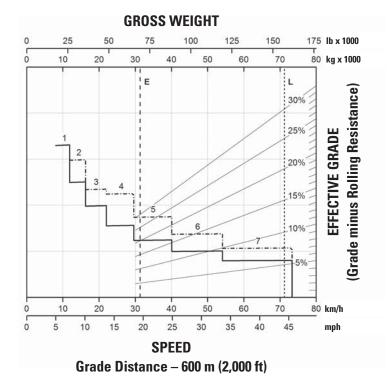
KEY

- L Target GMW 71 214 kg (157,000 lb)
 - —— With ARC Only
- ---- ARC and Engine Brake

Retarding Performance (Tier 4/Stage V)



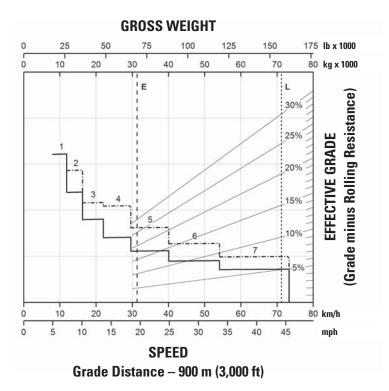


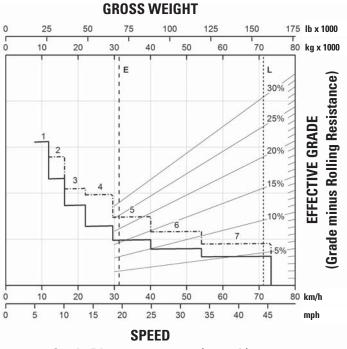


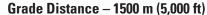
KEY	KEY
1 – 1st Gear 5 – 5th Gear	E – Empty 33 224 kg (73,247 lb)
2 – 2nd Gear 6 – 6th Gear 3 – 3rd Gear 7 – 7th Gear	L – Target GMW 71 214 kg (157,000 lb)
4 – 4th Gear	- — - — - — ARC and Engine Brake

770G Off-Highway Truck Specifications

Retarding Performance (Tier 4/Stage V)



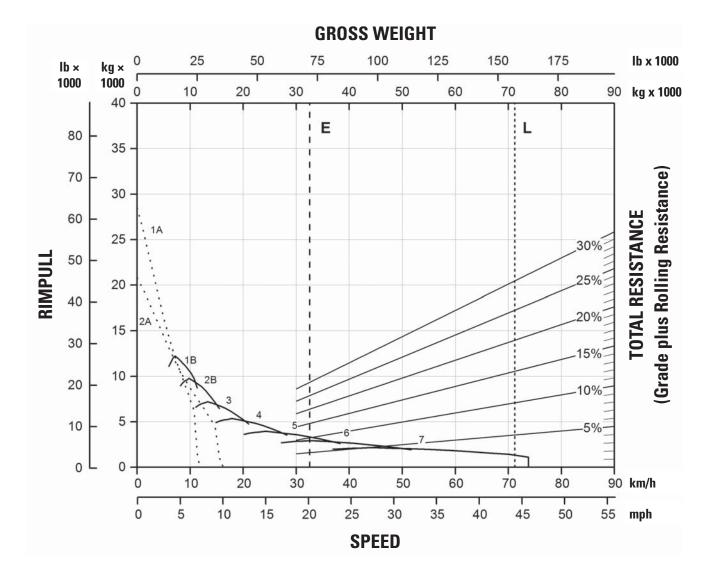




KEY		KEY
1 – 1st Gear	5 – 5th Gear	E – Empty 33 224 kg (73,247 lb)
2 – 2nd Gear	6 – 6th Gear	L – Target GMW 71 214 kg (157,000 lb)
3 – 3rd Gear	7 – 7th Gear	with ARC only
4 – 4th Gear		- — - — - — ARC and Engine Brake

Gradeability/Speed/Rimpull (Tier 4/Stage V)

To determine gradeability performance: Read from gross weight down to the percent of total resistance. Total resistance equals actual percent grade plus 1% for each 10 kg/t (20 lb/ton) of rolling resistance. From this weight-resistance point, read horizontally to the curve with the highest obtainable gear, then down to maximum speed. Usable rimpull will depend upon traction available and weight on drive wheels.



KEY

- 1A 1st Gear (Torque Converter)
- 1B 1st Gear
- 2 2nd Gear
- 3 3rd Gear
- 4 4th Gear
- 5 5th Gear
- 6 6th Gear
- 7 7th Gear

- KEY
- E Empty 33 224 kg (73,247 lb)
- L Target GMW 71 214 kg (157,000 lb)
- ------ With ARC Only
- ---- ARC and Engine Brake

770G Standard Equipment

Standard Equipment

Standard equipment may vary. Consult your Cat dealer for details.

ELECTRICAL

- Alarm, backup
- Alternator, 115 ampere
- Auxiliary jump start receptacle
- Batteries, maintenance-free, 12V (2), 190 amp-hour
- Electrical system, 24V
- Lighting system:
- -Backup light (halogen)
- Directional signals/hazard warning (front and rear LED)
- Headlights, (halogen) with dimmer
- Operator access courtesy lights (Developing Market Only)

PRODUCT LINK™ COMMUNICATIONS

Product Link Ready

GUARDS

- Driveline
- Engine crankcase

OPERATOR ENVIRONMENT

- Air conditioning
- Ashtray and cigarette lighter
- Coat hook
- Cup holders (4)
- Diagnostic connection port, 24V
- Entertainment Radio Ready
- -5 amp converter
- -Speakers
- -Antenna
- -Wiring harness
- Gauges/indicators:
- Air cleaner service indicator electronic
- -Brake oil temperature gauge
- -Coolant temperature gauge
- -Hour meter
- Tachometer
- -Engine overspeed indicator
- -Fuel level
- -Speedometer with odometer
- Transmission gear indicator

- Heater/defroster (11 070 kCal/43,930 BTU)
- Hoist lever
- Horn, electric
- Light dome
- \bullet Light courtesy
- Messenger, display unit
- Mirrors
- Power port, 12V
- ROPS cab, insulated/sound suppressed
- Seat, Cat Comfort Series III
- -full air suspension
- -four-point harness
- Steering wheel, padded, tilt and telescopic
- Storage compartment
- Sun visor, tinted glass
- Throttle lock
- Windshield wiper (intermittent) and washer

POWER TRAIN

- Air-To-Air Aftercooler (ATAAC)
- Air cleaner with precleaner (1)
- Automatic cold mode idle control
- Electric start
- Turbocharger
- Braking system, hydraulic actuated:
- Automatic Retarder Control (ARC) (utilizes rear oil-cooled, multiple disc brakes)
- -Brake release motor (towing)
- -Caliper-disc (front)
- -Extended Life Brakes
- -Oil-cooled, multiple disc (rear)
- Parking
- -Secondary
- -Service
- Transmission:
- -7-speed automatic powershift
- Body up-shift inhibitor
- -Controlled throttle shifting
- Directional shift management
- Downshift inhibitor
- Neutral start switch
- Neutral coast inhibitor
- Reverse shift inhibitor
- Reverse neutralizer during dumping
- Programmable top gear selection

SUSPENSION SYSTEMS

• Suspension, front and rear

OTHER STANDARD EQUIPMENT

- Body safety pin (secures body in up position)
- Body down indicator
- CD-ROM parts book
- Fan, hydraulic demand
- Fuel tank (530 L/140 gal)
- Guard, engine compartment
- Guard, mud
- Ground level battery disconnect

- Transmission/torque converter

· Service platform, left and right side

• Supplemental steering (automatic)

• Tow hooks (front)/Tow pin (rear)

• Extended Life Coolant to -35° C (-30° F)

· Vandalism protection locks

- Ground level engine shutdown
- · Ground level grease fittings
- Reservoirs (separate):
- Brake/converter/hoist
- -Steering

• Rims 15 × 33

· Rock ejectors

• Tie down eyes

ANTIFREEZE

Optional Equipment

Optional equipment may vary. Consult your Cat dealer for details.

- Cat Engine Brake
- Body heat/diverter box
- Four (4) batteries
- HID lights
- Product Link
- Backup alarm

- Heated mirrors
- Fuel heater
- Ether aid
- Coolant heater
- Auto lube

- Rear vision camera (WAVS)
- Spare rims
- Wheel chocks
- Body sideboards
- Traction Control System (TCS)

For more complete information on Cat products, dealer services, and industry solutions, visit us on the web at **www.cat.com**

© 2019 Caterpillar All rights reserved

Materials and specifications are subject to change without notice. Featured machines in photos may include additional equipment. See your Cat dealer for available options.

CAT, CATERPILLAR, LET'S DO THE WORK, their respective logos, "Caterpillar Yellow," the "Power Edge" and Cat "Modern Hex" trade dress as well as corporate and product identity used herein, are trademarks of Caterpillar and may not be used without permission.

AEHQ7213-03 (03-2019) Replaces AEHQ7213-02

